KHSAA Basketball - Game Box Score Russell Red Devils vs. Graves County Eagles

Date: 03/15/2006 Time: 12 Noon Site: Rupp Arena-Lexington, KY Attendance: N

						Graves Cou			_				_	
Name	Р	FG	3 Pt	FT	PTS		DRB	TR	PF	AST	то		ST	MIN
* Zach Sims		7/9	2/3	2/4	18	1	2	3	1	4	2	1	4	31:01
Justin Towery		2/2	0/0	0/1	4	0	1	1	0	1	1	0	2	18:57
* Brett Wiggins		1/4	0/0	0/0	2	1	1	2	1	0	1	1	1	17:22
Andrew Sanders	on	0/0	0/0	0/0	0	0	0	0	0	0	0	0	0	0:59
Dustin McClain		0/0	0/0	0/0	0	0	0	0	0	0	1	0	0	3:49
Ryan Williams		0/0	0/0	0/0	0	0	0	0	0	0	0	0	0	0:17
Eric Stembridge		0/0	0/0	0/0	0	0	0	0	1	0	0	0	0	0:42
Kory Ray		0/1	0/0	0/0	0	0	0	0	0	0	0	0	0	0:42
* Matt Kimbler		0/4	0/2	2/2	2	0	4	4	0	4	1	0	1	31:0
Steven Jackson		0/1	0/0	0/0	0	1	0	1	0	0	0	0	0	0:17
* Jamie King		2/3	0/0	2/4	6	0	2	2	0	0	2	0	1	24:10
Cody Harris		0/0	0/0	0/0	0	0	0	0	0	0	0	0	0	0:44
* Randon Cavett	e	4/4	0/0	2/4	10	0	8	8	2	2	4	2	0	28:43
Justin Suitor		0/1	0/0	0/0	0	0	0	0	0	0	0	0	0	0:17
Spencer Baldwin	1	0/1	0/0	0/0	0	0	0	0	0	0	0	0	0	0:59
Team		0/ 1	0/0	0/0	Ū	1	1	2	· ·	Ŭ	Ū	Ü	Ŭ	0.00
Totals		16/30	2/5	8/15	42	4	19	23	5	11	12	4	9	160
	Total FG	1st Half	13/18	72.29		2nd Half	3/12	25.0%			16/30	53.3%	•	
	3 PT FG	1st Half	2/4	50.09		2nd Half	3/12 0/1	0.00%			2/5	53.3% 40.0%		
	Free Throws	1st Half	4/8	50.0		2nd Half	4/7	57.1%			2/3 8/15	53.3%		
	Tice Timows	13011011	4/0					37.17	J	110	0/10	00.070		
						Russell Re								
Name	P	FG	3 Pt	FT	PTS	ORB	DRB	TR	PF	AST	TO	BS	ST	MIN
* Johnathon Van	Hoose	3/8	2/7	2/2	10	0	2	2	0	1	3	1	0	27:43
Marcus Frazier		0/1	0/0	0/0	0	0	0	0	0	1	1	0	0	12:25
Milan Maddox		0/0	0/0	0/0	0	0	0	0	0	0	0	0	0	0:32
* Jeremy Lavend	ler	2/4	1/2	0/0	5	1	2	3	4	0	1	0	0	18:07
Pat Clarke		0/0	0/0	0/0	0	1	0	1	0	0	1	0	0	4:02
* Austin Blair		0/2	0/2	0/0	0	0	0	0	4	0	1	0	0	24:28
Jared Simpson		0/0	0/0	0/0	0	0	0	0	1	0	1	0	0	2:41
* Scott Gill		1/8	0/1	0/0	2	2	3	5	0	2	0	0	2	24:17
Jacob Ferguson		1/2	1/2	1/1	4	0	0	0	0	0	0	0	0	2:19
Michael Mabery		0/0	0/0	0/0	0	Ō	0	0	0	0	0	0	Ō	2:19
Ross Turner		0/4	0/0	1/2	1	1	1	2	1	0	1	0	0	8:42
* Jacob Sizemor	Δ	2/6	1/5	0/0	5	1	2	3	2	Ö	2	Ö	1	27:47
Seth Harvey	C	0/0	0/0	0/0	0	0	0	0	0	0	0	0	0	2:08
Greg Bender		0/0	0/0	0/0	0	0	2	2	0	0	0	0	0	2:19
Triston Mullins		0/0	0/0	0/0	0	0	0	0	0	0	0	0	0	DNP
Team		0/0	0/0	0/0	U	0	2	2	1	O	O	O	O	DIVI
Totals		9/35	5/19	4/5	27	6	14	20	13	4	11	1	3	159:4
										-		=	3	100
	Total FG 3 PT FG	1st Half 1st Half	4/20	20.0% 20.0%		2nd Half 2nd Half	5/15	33.39		ame	9/35	25.7% 26.3%		
	Free Throws	1st Half	2/10 3/4	75.09		2nd Half	3/9 1/1	33.39 100%		ame ame	5/19 4/5	26.3% 80.0%		
	riee illiows	1St Hall	3/4	75.07	o'	Ziiu Haii	1/ 1	100%	o Ga	iiie	4/3	60.0%		
		Grav	Russ				Grav	Russ				Grav Russ		
	Free Throw Pts	8	4	3Pt Poir	nts		6	15	Pts/Pos	sessior	า	0.93 0.64		
	Pts off Turnovers	14	7	2nd Cha			4	6	Pts off E			4 5		
	Total Rebounds	23	20	Team R			2	2	Dead Ba			4 1		
	Off Rebound %	22.2	24.0	Def Reb		%	76.0	77.8	Total Re		%	53.5 46.5		
	3Pt Efficiency	+2.7	+9.6	Def. Sto	ps		30	26	Pts/Sho	t		1.14 0.73		
	Technical Fouls	Grav		None										
		Russ		Bench										
	Officials					Glenn Napie								

	Qtr 1	Qtr 2	Qtr 3	Qtr 4	OT 1	OT 2	OT 3	OT 4	Total
Graves County Eagles	12	20	8	2	0	0	0	0	42
Russell Red Devils	9	4	10	4	0	0	0	0	27

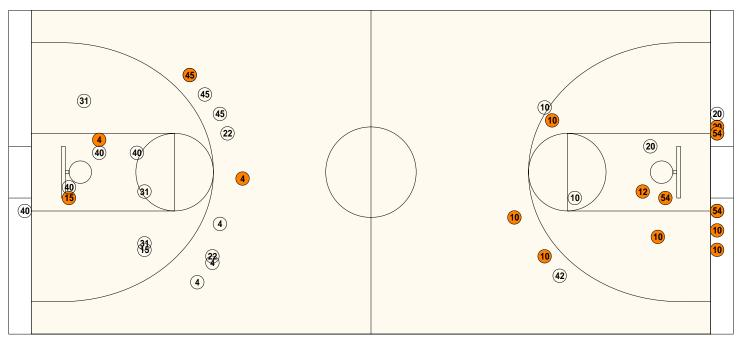
Largest Lead Russ 13 Grav 32 (19 pts) Lead Changes 1 Number of Ties 1

Comments: None

KHSAA Basketball - Game Shot Chart Russell Red Devils vs Graves County Eagles

DATE: 03/15/2006 TIME: 12 Noon SITE: Rupp Arena-Lexington, KY

FIRST HALF



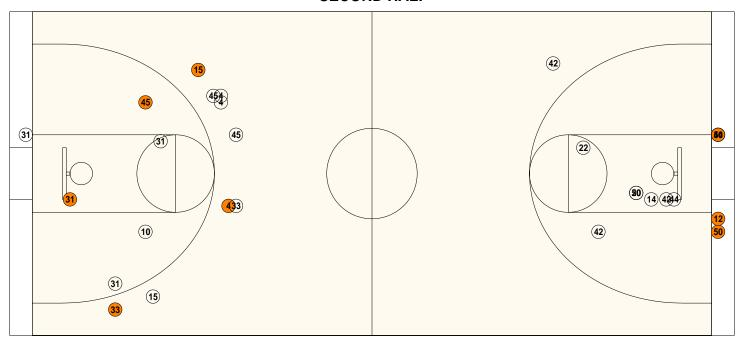
Russell

Pts Pts **Shooting** 2FG 2/10 (20.0%) Pts/Shot 0.59 3FG 2/10 (20.0%) 2nd Eff Pts 4 Pts off TO's TFG 4/20 (20.0%) 7 FT 3/4 (75.0%) 3 3Pt Eff +6.7 Scoring Distribution: 2FG 30.8% 3FG 46.2% FT 23.1%

Graves County

Pts Pts **Shooting** 2FG 11/14 (78.6%) 22 Pts/Shot 1.45 3FG 2/4 (50.0%) 2nd Eff Pts 4 TFG 13/18 (72.2%) 8 Pts off TO's FT 4/8 (50.0%) 3Pt Eff -2.4 Scoring Distribution: 2FG 68.8% 3FG 18.8% FT 12.5%

SECOND HALF



Russell

2FG 2/6 (33.3%) 4ts Pts/Shot 0.93 3FG 3/9 (33.3%) 9 2nd Eff Pts 2 TFG 5/15 (33.3%) Pts off TO's 0 FT 1/1 (100%) 1 3Pt Eff +11.1 Scoring Distribution: 2FG 28.6% 3FG 64.3% FT 7.1%

Graves County

 2FG 3/11 (27.3%)
 6ts
 Pts/Shot
 0.67

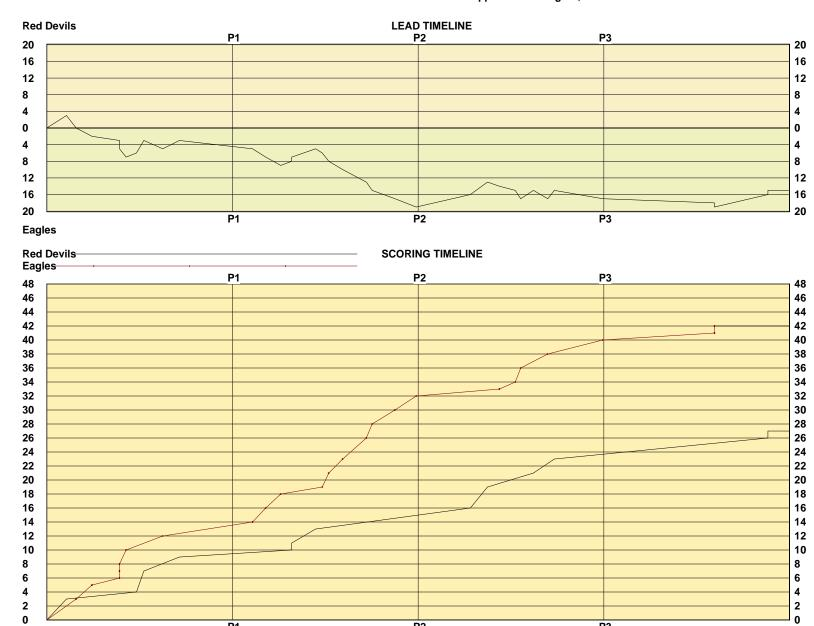
 3FG 0/1 (0.00%)
 0
 2nd Eff Pts
 0

 TFG 3/12 (25.0%)
 Pts off TO's
 6

 FT 4/7 (57.1%)
 4
 3Pt Eff
 -18.2

 Scoring Distribution: 2FG 60.0%
 3FG 0.0%
 FT 40.0%

KHSAA Basketball - Scoring Timeline Report
Russell Red Devils vs. Graves County Eagles
DATE: 03/15/2006 TIME: 12 Noon SITE: Rupp Arena-Lexington, KY



P2

P3

Largest Lead Russ 13 Grav 32 (19 pts) Lead Changes 1 Number of Ties 1

KHSAA Basketball - Play by Play Report - Scoring Only (pg 1) Russell Red Devils vs. Graves County Eagles Date: 03/15/2006 Time: 12 Noon Site: Rupp Arena-Lexington, KY Attendance: N

Name	Action	Action	Score	_	lock	Diff	Name	Action	Action
J V Hoose	3Pt Made	S Gill Assist	3-0 3-3	1 1	7:09 6:44	+3 (L1) (T1)) Z Sims	3Pt Made	R Cavette Assist
			3-3 3-5	1	6:03	` '		Layup Made	R Cavette Assist
			3-5 3-6	1	4:52	` ,	J King J King	FT Made	IN Cavelle Assist
Russ	Technical Foul		3-0 3-7	1	4:52		Z Sims	FT Made	
11433	recrimear rour		3-8	i	4:52		Z Sims	FT Made	
			3-10	i	4:35	-	B Wiggins	Layup Made	
R Turner	FT Made		4-10	1	4:08		D Wiggino	Layap Maac	
J Sizemore	3Pt Made	J V Hoose Assist	7-10	i	3:49	-			
O OIZOITIOTO	or t made	0 1 110000 7 100101	7-12	i	3:00	_	Z Sims	FG Made	
J Lavender	Putback Made		9-12	1	2:17		2 00	· O maas	
		End of Per	iod Summa	ary	Red De	vils 9 E	agles 12		
	st Lead: Red Devils 3	Eagles 10 (7 pts)		,			J	Lead Changes:	
Lead ir	n Period: Red Devils 3			_			Lead	d Changes: 1 Tie	es: 1 (this period)
	1 for 0 oppo	ots			rnovers			4 for 5 opp	
	1 for 2 pts				Chanc			1 for 2 p	
	3/9 for 33.3 '				ld Goal			4/7 for 57	
	1/2 for 50.0 °	%		Free	e Throv	vs		3/6 for 50	.0 %
			9-14	2	7:08	-5	R Cavette	FG Made	M Kimbler Assist
			9-16	2	6:34	-7	Z Sims	FG Made	
			9-18	2	5:55	-9	Z Sims	Layup Made	
J V Hoose	FT Made		10-18	2	5:27	-8			
J V Hoose	FT Made		11-18	2	5:27	-7			
J V Hoose	FG Made		13-18	2	4:25	-5			
			13-19	2	4:08	-6	J King	FT Made	
			13-21	2	3:51	-8	Z Sims	Layup Made	M Kimbler Assist
			13-23	2	3:15	-10	R Cavette	Layup Made	Z Sims Assist
			13-26	2	2:14	-13	Z Sims	3Pt Made	M Kimbler Assist
			13-28	2	1:59	-15	J Towery	FG Made	
			13-30	2	1:00		Z Sims	Layup Made	J Towery Assist
			13-32	2	0:05	-19	R Cavette	Layup Made	M Kimbler Assist
_		End of Peri	od Summa	ry F	Red Dev	/ils 13	Eagles 32		
_	t Lead: Red Devils 13	• • • •					Loo	Lead Changes: d Changes: 0 Tie	
Leau III	Period: Red Devils 13	• • • • •		т	rnovers	_	Lead		
	4 for 8 oppo	ots			Chanc			2 for 2 opp	
	3 for 2 pts 1/11 for 9.09	0/			Id Goal			1 for 2 p 9/11 for 81	
	2/2 for 100 9				e Throv			1/2 for 50	
J Lavender	3Pt Made	S Gill Assist	16-32	3	5:45	_			
J V Hoose	3Pt Made	M Frazier Assist	19-32	3	5:01	_	D.O.		
J Lavender	Personal Foul		19-33	3	4:30		R Cavette	FT Made	
			19-34	3	3:49	_	R Cavette	FT Made	- 0
0.0:"	D (b - 1.84)		19-36	3	3:35		J King	Layup Made	Z Sims Assist
S Gill	Putback Made		21-36	3	3:02		1.	1 N4-1	7.0' 4
l Cizomoro	EC Mada		21-38	3	2:25		J Towery	Layup Made	Z Sims Assist
I SIZOMORO	►(÷ N/10d0			٠,		16			

23-38

23-40

J Sizemore

FG Made

3

2:08 -15 0:03 -17

R Cavette

Layup Made

Z Sims Assist

KHSAA Basketball - Play by Play Report - Scoring Only (pg 2)
Russell Red Devils vs. Graves County Eagles
Date: 03/15/2006 Time: 12 Noon Site: Rupp Arena-Lexington, KY Attendance: N

Name	Action	Action	Score	Cle	ock I	Diff	Name	Action	Action
		End of Peri	od Summary	Red	Devils 23	3 E	agles 40		
l l	Largest Lead: Red Devils 13	Eagles 32 (19 pts)						Lead Chang	jes: 2 Ties: 1
L	ead in Period: Red Devils 13.	Eagles 32 (19 pts)						Lead Changes: 0	Ties: 0 (this period)
	4 for 6 oppo p		Turno	overs			3 for 0	oppo pts	
	2	nd Ch	nances			0 for	0 pts		
	4/9 for 44.4 %	' 0		Field (Goals			3/7 for	42.9 %
	0/0 for 0.00 %	6	F	ree T	hrows			2/4 for	50.0 %
			23-41	4	3:14 -1	18	M Kimbl	er FT Mad	e
			23-42	4	3:14 -1	19	M Kimbl	er FT Mad	e
J Ferguso	on 3Pt Made		26-42	4	0:56 -1	16			
J Ferguso	on FT Made		27-42	4	0:56 -1	15	E Stemb	oridge Persona	al Foul

	AL BASKETBALL BOX : County Eagles vs Rus			rils		0	3/15/20 Final	006 12 Box So							upp Arexingto			
No.	Graves County Eagles		al FG	3-р	oint	Free	throw	R	eboun	ds	F	ТР		Α	то	BLK	STL	MIN
NO.	Graves County Lagres	FG	FGA	FG	FGA	FT	FTA	Off	Def	Tot		11		^	10	DLK	SIL	IVIIIA
10	Zach Sims	7	9	2	3	2	4	1	2	3	1	18		4	2	1	4	31:01
12	Justin Towery	2	2	0	0	0	1	0	1	1	0	4		1	1	0	2	18:57
20	Brett Wiggins	1	4	0	0	0	0	1	1	2	1	2		0	1	1	1	17:22
24	Andrew Sanderson	0	0	0	0	0	0	0	0	0	0	0		0	0	0	0	0:59
30	Dustin McClain	0	0	0	0	0	0	0	0	0	0	0		0	1	0	0	3:49
42	Matt Kimbler	0	4	0	2	2	2	0	4	4	0	2		4	1	0	1	31:01
54	Randon Cavette	4	4	0	0	2	4	0	8	8	2	10		2	4	2	0	28:43
50	Jamie King	2	3	0	0	2	4	0	2	2	0	6		0	2	0	1	24:10
22	Spencer Baldwin	0	1	0	0	0	0	0	0	0	0	0		0	0	0	0	0:59
52	Cody Harris	0	0	0	0	0	0	0	0	0	0	0		0	0	0	0	0:44
34	Eric Stembridge	0	0	0	0	0	0	0	0	0	1	0		0	0	0	0	0:42
40	Kory Ray	0	1	0	0	0	0	0	0	0	0	0		0	0	0	0	0:42
32	Ryan Williams	0	0	0	0	0	0	0	0	0	0	0		0	0	0	0	0:17
44	Steven Jackson	0	1	0	0	0	0	1	0	1	0	0		0	0	0	0	0:17
14	Justin Suitor	0	1	0	0	0	0	0	0	0	0	0		0	0	0	0	0:17
	Team (Included in Tota	ıls)						1	1	2					0			
	Totals	16	30	2	5	8	15	4	19	23	5	42	ľ	11	12	4	9	160
	Total F0 3Pt FG ⁰ FT%:	%: 1s		2 - 4 (5	0.0%)	2n	d half	0 - 1 ((25.0% 0.00%) 57.1%)	. Ga	me 2	6 - 30 (5 - 5 (40.0 - 15 (53	0%) [^]	rebo	adball ounds 4			
No.	Russell Red Devils	Tota	al FG	3-р	oint	Free	throw	R	eboun	ds	F	TP		Α	то	BLK	STL	MIN
NO.	Russell Red Devils	FG	FGA	FG	FGA	FT	FTA	Off	Def	Tot	•	115		^	10	BLK	SIL	IVIIIN
4	Johnathon Van Hoose	3	8	2	7	2	2	0	2	2	0	10		1	3	1	0	27:43
10	Marcus Frazier	0	1	0	0	0	0	0	0	0	0	0		1	1	0	0	12:25
12	Milan Maddox	0	0	0	0	0	0	0	0	0	0	0		0	0	0	0	0:32
15	Jeremy Lavender	2	4	1	2	0	0	1	2	3	4	5		0	1	0	0	18:07
21	Pat Clarke	0	0	0	0	0	0	1	0	1	0	0	ľ	0	1	0	0	4:02
45	Jacob Sizemore	2	6	1	5	0	0	1	2	3	2	5	ľ	0	2	0	1	27:47
22	Austin Blair	0	2	0	2	0	0	0	0	0	4	0	ľ	0	1	0	0	24:28
31	Scott Gill	1	8	0	1	0	0	2	3	5	0	2	ľ	2	0	0	2	24:17

No.	Russell Red Devils	I Ota	al FG	3-р	oint	Free	tnrow	K	eboun	as	F	TP	A	то	BLK	STL	MIN
NO.	Russell Red Devils	FG	FGA	FG	FGA	FT	FTA	Off	Def	Tot	「	15	_ A	10	DLK	SIL	IVIIN
4	Johnathon Van Hoose	3	8	2	7	2	2	0	2	2	0	10	1	3	1	0	27:43
10	Marcus Frazier	0	1	0	0	0	0	0	0	0	0	0	1	1	0	0	12:25
12	Milan Maddox	0	0	0	0	0	0	0	0	0	0	0	0	0	0	0	0:32
15	Jeremy Lavender	2	4	1	2	0	0	1	2	3	4	5	0	1	0	0	18:07
21	Pat Clarke	0	0	0	0	0	0	1	0	1	0	0	0	1	0	0	4:02
45	Jacob Sizemore	2	6	1	5	0	0	1	2	3	2	5	0	2	0	1	27:47
22	Austin Blair	0	2	0	2	0	0	0	0	0	4	0	0	1	0	0	24:28
31	Scott Gill	1	8	0	1	0	0	2	3	5	0	2	2	0	0	2	24:17
40	Ross Turner	0	4	0	0	1	2	1	1	2	1	1	0	1	0	0	8:42
25	Jared Simpson	0	0	0	0	0	0	0	0	0	1	0	0	1	0	0	2:41
33	Jacob Ferguson	1	2	1	2	1	1	0	0	0	0	4	0	0	0	0	2:19
35	Michael Mabery	0	0	0	0	0	0	0	0	0	0	0	0	0	0	0	2:19
44	Greg Bender	0	0	0	0	0	0	0	2	2	0	0	0	0	0	0	2:19
54	Seth Harvey	0	0	0	0	0	0	0	0	0	0	0	0	0	0	0	2:08
50	Triston Mullins	0	0	0	0	0	0	0	0	0	0	0	0	0	0	0	DNP
	Team (Included in Tota	als)	•		•			0	2	2				0		•	
	Totals	9	35	5	19	4	5	6	14	20	13	27	4	11	1	3	159:49
							1										

Total FG%:1st half 4 - 20 (20.0%) 2nd half 5 - 15 (33.3%) Game 9 - 35 (25.7%) 3Pt FG%: 1st half 2 - 10 (20.0%) 2nd half 3 - 9 (33.3%) Game 5 - 19 (26.3%) FT%: 1st half 3 - 4 (75.0%) 2nd half 1 - 1 (100%) Game 4 - 5 (80.0%) Deadball rebounds

Technical Fouls: Home Attendance: N Officials: Jimmy Dyehouse, Eric Canady, Glenn Napier

Score by Period	1st	2nd	3rd	4th	Final	Record	Overall	Conf
Graves County Eagles				_	-	Eagles		-
Russell Red Devils	9	4	10	4	27	Red Devils		

R	ed Devils	s Eagles	5	R	Red Devils Eagles						
Points off Turnovers	7	14		Second Effort Points	6	4	Bench Points	5	4		
Points in the Paint	4	20		3 Point Points	15	6	Free Throw Points	3 4	8		
3pt Efficiency	+9.6	+2.7		Points/Shot	0.73	1.14	Defensive Stops	26	30		
Largest Lead	13	32	(19 pts)	Lead Changes	1		Number of Ties	1			